


# STUDIO INSERT

To own a Studio is to make a design statement that will become a heart-warming focal point to your home. From glass to steel, there will be a frame to suit your own personal taste and style. Alternatively the Studio can be fitted with an Edge kit for a more minimalistic appearance.

### Finishing Options

From the frameless edge to the impressive glass, these finishing options have all been designed specifically to complement the visuals of the Studio insert and offer you a spectrum of different styles, so you can be sure to find a fire that will be perfect for your home.



Optimum Efficiency		View Area	Room size	Flue size
up to 62%	1.2	790 x 289mm	180m²	153mm



Studio Edge Plus Kit



Studio Bauhaus - Metallic Black



Polished Stainless Steel



Studio Steel XS



Studio Verve (horizontal curve) (aerial view below)

# STUDIO FREESTANDING

The Studio Freestanding incorporates the impressive firebox performance of an insert fire with the welcoming presence of a stove. Available with a number of optional extras to help you create the right look for your home, the Studio Freestanding can be hearth mounted or installed on a Bench. An optional heat shield kit can be fitted to the appliance in order to reduce the distance to combustible materials if required.

### Stove Benches

These versatile steel benches are compatible with Stovax's freestanding contemporary stoves. With a variety of size options, they offer greater design possibilities to accommodate your individual styling requirements.



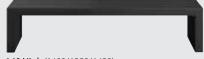
Optimum Efficiency		View Area	Room size	Flue size	
up to 62%	1.2	790 x 289mm	180-200m <sup>2</sup>	153mm	

### Stove Benches

- Sturdy steel construction
- Durable matching black fi nish
- Proportioned 60mm wide legs
- Allows for central or offset stove positioning



**120 High** (1200 X 350 X 420)



**140 High** (1400 X 350 X 420)



# STUDIO HIGH EFFICIENCY FIRES

Stovax Studio fires feature the very latest cleanburn combustion systems, allowing them to burn logs with outstanding efficiency, resulting in more heat delivery into the room and less going up the chimney. This technological advancement is achieved by introducing preheated, secondary air into the firebox to burn the excess hydrocarbons in the smoke. Airwash air flow also helps keep the window clean, allowing you to enjoy the flames to the full.

Whether you choose a cassette or freestanding fire, your Studio will offer you full control of the flame aesthetics. From a lazy roll to a lively roar, you can adjust your fire to suit your mood. The doors on the Studio 2 are hinged to the left minimising the risk of ash falling beyond the hearth and into the room.

### Studio Key Design Features

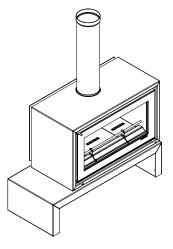
- TCL (Technical Combustion Lining) High density thermal liner system
- 2. Heated air jets from cleanburn ports burn hydrocarbons in smoke
- 3. Airwash air flow for cleaner glass
- 4. Removable handle and door opening catch
- 5. Convected and radiant heat
- 6. Convected heat ducting system outlet
- 7. Easy fit flue connection
- 8. Removable steel and TCL baffles
- 9. External air facility
- **10.** Fan kit (inserts only)

Registered European Design 001169338



## Studio Freestanding Heat Shield

This highly effective Heat
Shields is available for the Studio
Freestanding model. This fantastic
addition allows a reduction of
up to 62% in the distance to
combustible materials at the
rear of the appliance –
reducing this to just 150mm.



### Fan Kit

Installing the fan kit into your Studio fire helps circulate combustion air, increasing burning efficiency and providing greater heat delivery into the room. With both manual and automatic settings, the fan kit is conveniently operated by the Studio Control Panel.









# STUDIO DIMENSIONS

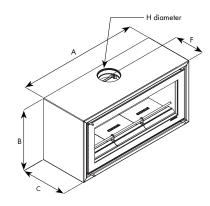
An appropriately qualified and approved installer should undertake a site survey prior to purchase and must install your Studio for you. Your Stovax retailer will be able to offer advice on this. You may also view or download complete installation instructions from our website – stovax.com.au . The diagrams on these pages cover some of the basic requirements and are for initial information purposes only. All fires and freestanding stoves should be installed by a qualified and approved installer to the requirement of Building Regulations and include the fitting of adequate ventilation to ensure safe use. Before installing refer to the product manual supplied with the unit for full and up to date information.

Product pictures are a guide only, all wood fires must be installed as per AS/NZS 2918 (2018). All Stovax wood fires exceed stringent joint Australian and New Zealand Standards AS/NZS 4012/4013 (2014). Not all products are available at all outlets. Registered European Design 001169338.

### INSERT DIMENSIONS

# OPENING DIMENSIONS (INSERTS ONLY) A G FRONT B C

### FREESTANDING DIMENSIONS



### Studio 2 Studio 2 FS

1000

Weight	112Kg	130Kg
Flame Viewing Window (W x H)	790 x 289	790 x 289
Q	750	
Р	25	
0	115	-
Ν	355	-
М	460	-
L	960	-
K	240	-
Нø	153	153
G	610	-
F	246	260
Е	522	-
D	1019	-
С	350	380
В	440	504
A	930	1000

050

Fascias	Width	Height	Depth
Edge Plus Kit	983	598	34*
Bauhaus	1050	554	34
Steel XS (Metallic Black)	1111	622	3
Verve	1440	622	59
Glass	1445	628	8

(all dimensions in mm)

### CLEANING & MAINTENANCE

Stovax fireplaces have been intrinsically designed to require very little maintenance. However, when there are things to be done, we have an extensive selection of accessories that can make short work of the task.

CLEANING & MAINTENANCE ACCESSORIES		
THERMOLAC STOVE PAINT	Studio Aerosol Paint - Metallic Black	
	View Aerosol Paint - Metallic Black	
CLEANING PRODUCTS	Wipe-on Glass Cleaner - 500ml	
	Spray Glass Cleaner - 500ml	
	Limestone Cleaner - 500ml	
	Stovax Slate cleaner - 500ml	
MAINTENANCE PRODUCTS	Stovax Protector Sachets	
	Stovax Protector Tub - 1kg	
	Fire cement - 600g / 500g / 5kg	
	Stovax grease	
CHIMNEY BRUSHES	5" Polypropylene Brush Head	
	6" Polypropylene Brush Head	
	7" Polypropylene Brush Head	
	6" Steel Brush (150mm)	
	Uni Rod	
	Uni Rod Adaptor	
GLOVES	Leather Gloves (34cm x pair)	
	Extra Long Leather Gloves (pair)	
ROPE SEALS & TAPE	Thermic Seal - 50ml	
	Rope Seal Pack 13mm Ø x 2.6m - black*	
	Rope Seal Pack 13mm Ø x 3.5m - black*	
OTHER	Carbon Monoxide Detector	

<sup>\*</sup> Rope seal packs includes glue and rope seal end tape

<sup>‡</sup> A fan kit is required, please allow 250mm for fitting.

<sup>\*</sup> Depth when recessed into wall, for more information on the optional wall-mounting box please see manual. Please refer to installation manual for minimum distances to combustible materials.





Fireplace Products Australia 1-3 Conquest Way, Hallam, Vic 3803 Tel: 03 9799 7277 Fax: 03 9799 7822

Email: stovax-sales@regency-fire.com.au www.stovax.com.au

Your Authorized Dealer